PIPING & DRUMMING QUALIFICATIONS BOARD

BASS & TENOR DRUM LEVEL 2

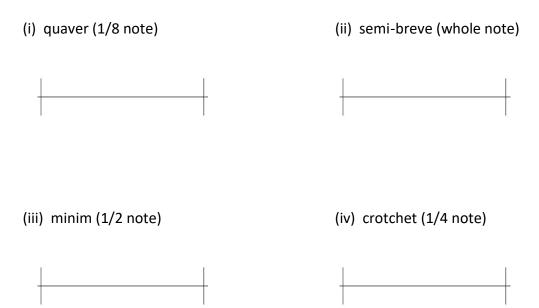
<u>Time Allowed — 1 Hour</u>

1 Complete the table below on **note names, duration** and **note values**.

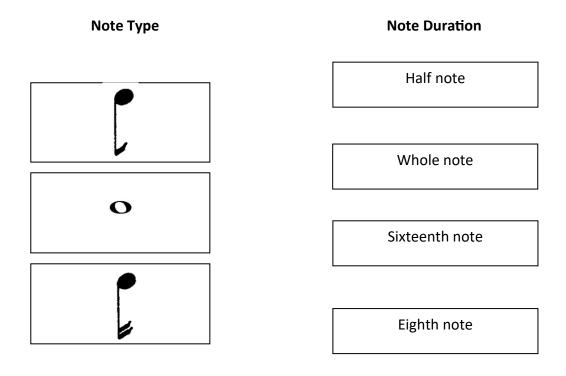
The first row in the table has been done for you.

Note	Pitch Name	Duration Name	Duration Value
	D	Quaver	1/8 note
	А		
			1/2 note
	В		
& >		Quaver	
	D		
			Whole Note

2 (a) On each blank stave below, write the note specified.



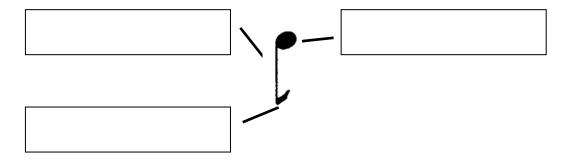
(b) Using lines match each note type to a note duration (value).



/3

/8

3 The following diagram shows a quaver note. Using the boxes, correctly label the Note Head, the Stem and the Tail of the note.



/3

4 (a) What happens to a note when you place a dot after it?



/2

(b) On the stave below, write two notes that would equal the value of the dotted crotchet shown.



/2

5 (a) Use the space below to draw a single line stave.

/1

(i) Divide the stave into 4 equal bars using barlines.

/1

(ii) Draw the Bass Clef in the correct position on the stave.

/2

(b)In each bar on the stave you have drawn, write a single note, notes or note group that are equal in value to two crotchet beats.

(Please show a different example in each bar)

/4

6 On the stave below, show how a line of music would be repeated.



/2

Copy the following line of music onto the blank stave provided.

